

# 4.6" HG1F TouchScreen

Think Automation and beyond...



# **Human-Machine Interfaces = Smart Solutions**

Control goes beyond on and off, stop and go. It's about knowledge, response and making the right decisions. Pushbuttons, lights and indicators can do the work, but an HMI device gives you a lot more information.

Maintaining a typical control panel full of components takes time away from more important tasks. There's one very smart solution: the HG1F, 4.6" STN Monochrome LCD Screen, the most versitile operator interface in the **IDEC Touchscreen family**.

Do more than control. Take command.

IDEC has brought touchscreen solutions to the manufacturing environment for more than a decade, and this latest model makes advanced control a real possibility for every system. The super-bright, compact HG1F has all the features of a large touchscreen—flexible screen layout, multiple monitoring screen capabilities, PLC connectivity and more. But it's still small enough to fit in a tight space and priced to fit a tight budget.









# A smart solution = Big-screen features on a small screen

By the time you add up pushbuttons, indicators, meters, lights and single-function devices on your old panel, you'll see why the HG1F is a real value. Don't just think about cost; think about time, effort and safety. Every component is another connection you have to worry about. This HMI can do it all for less.

## Install anywhere—literally!

The HG1F's super-slim design has only 35.3mm in panel depth. Mount it horizontally or vertically to fit your needs; the programming software supports both orientations. It works whether you need to fit an unusual size panel or just want more choices.

## Value clarity

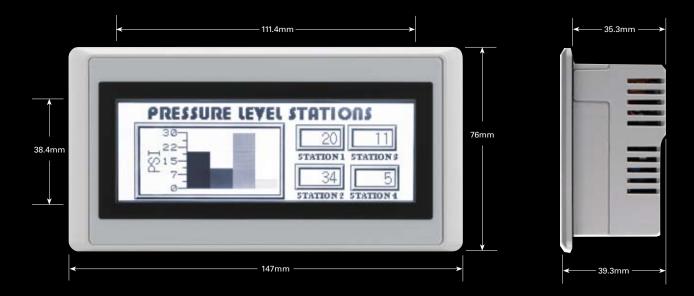
Fast response, visible displays and clear instructions to operators—are the hallmarks of a smart HMI; one that surpasses every button and every old panel. The HG1F includes a high-speed CPU processor that responds to commands and changes displays almost instantly. Not to mention, looking at the HG1F, the screen really stands out. It's easy to read, even from an angle, and you can set contrasts to create the ideal display for any lighting condition. The higher resolution screen gives you more real estate than other small screens; take as much space as you need to make the elements and text on your screen as understandable as possible.



# 4.6" STN monochrome LCD HG1F

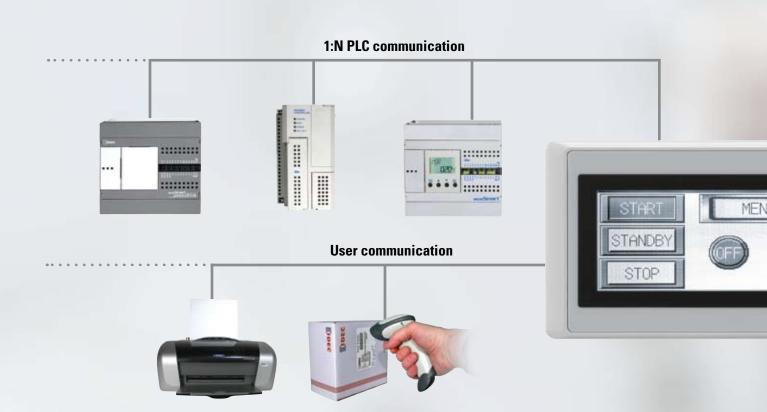
- Super-bright 500cd/m² illumination superior visibility even in intense light or from an angle
- 300 x 100 pixel resolution—get more buttons and displays on every screen
- Analog resistive operation—place screen images wherever you want them
- 16-tone monochrome shades, adjustable contrast
- 1MB built-in memory—store up to 3,000 screens and more data than any small touchscreen
- Data can be displayed as a bar graph or level display

- · Printer and barcode reader-ready
- Real-time clock
- Approvals: CE-marked; UL/c-UL Listed; Hazardous Locations Class 1 Div. 2, IP65 protection; Nema Type 13



- HG1F Screen measures 111.4mm by 38.4mm
- Panel mounting depth is 35.3mm; entire unit depth is only 39.3mm

# A smart solution = Unlimited possibilities



### Communication

The HG1F touchscreen enables complete communication all the way through your applications, from start to finish. Flexible communication gives you better information to make important decisions and create the best finished products.

### 1:N PLC communication

Connect a single HMI to multiple PLCs for centralized control. One HG1F can monitor and control PLCs in several different locations. The maximum number of PLCs that can be connected depends on the PLC brand.

The following PLC manufacturers are supported for 1:N communication: IDEC (Microsmart and OpenNet Controller); Automation Direct (Koyo); DirectLogic-DL205/405; and Modicon: Modbus RTU.



### **O/I Link communication**

Create an O/I network where multiple HMIs in different locations are connected to the same PLC for convenient monitoring in particularly expansive operations. One touchscreen can serve as a master while 15 other screens can be slaves in the O/I Link, with a total maximum distance of 200 meters.

#### **User communication**

Get better component interaction by setting the HG1F's communication protocol to the one required by your serial devices, for example a barcode reader. This function uses transmit and receive instructions to build your own protocol.

## **Pass Through function**


Download a PLC program from a PC through the touchscreen without interrupting any operations. Only one cable is needed to program both units. The Pass Through function is applicable to the following PLCs: IDEC (MicroSmart and OpenNet Controller) and Mitsubishi (MELSEC-FX, FX3UC and Q).

# A smart solution = *Programming made simple*

Automation Organizer is a software suite that includes WindCFG (system configuration tool), WindO/I-NV2 (for operator interface programming) and WindLDR (for PLC programming). WindO/I-NV2 creates screens through dragging and dropping elements. Select your model of HMI, and WindO/I-NV2 will configure a workspace with the proper dimensions to begin layout; for the HG1F, you can also choose the vertical or horizontal screen orientation

Intuitively working with you, WindO/I-NV2 walks you through an easy step-by-step configuration of your images and your workspace. Dragging and dropping makes screen creation fast, even for beginners. Debugging, previewing and editing are handled through WindO/I-NV2's extremely user-friendly interface.

Control or modify your program at any time to stay on top of it all. Manage multiple screens in one project, and stay organized with the Workspace structure. Use the screen preview list to view or edit screens you've already created. Run the on/off simulation mode to confirm your operations. You can also test, monitor or troubleshoot data from a PLC within WindO/I-NV2.



# WindO/I-NV2 All your information on screen

# Create Recipes to conveniently set parameters for different processes

- Upload or download parameters to and from the PLC
- 1,024 available channels; store up to 8,000 parameters per channel

# Set up Alarm Log function for messages and alerts

- Monitors alarm conditions from a PLC and stores historical events with a date and time stamp
- Meets ISA standards for visual alarm management
- Select size and contrast of alarm message and status
- Scroll a list of alarm messages

# Create Trend Graphs to monitor critical data points

- Quickly view production information
- Collect and manage valuable data
- Up to 16 channels in a graph



# Multilingual Capabilities for Worldwide Applications

- Supports text display of English, Western European and Central European languages, simplified and traditional Chinese, Korean, Baltic and Cyrillic
- Create a text database, filled with languages of your choice, that can be used later for switching text messages. For example, from English to French.



## **Standard Windows Fonts**

• Select a wide range of text styles using Windows Fonts.



### **Script function**


- Users with basic programming knowledge in C can combine conditional statements, mathematical operations and other functions to create simple and complex processes.
- Greatly reduces the programming required in the PLC.



## **Security function**

 Provides different levels of security and restrictions for multiple users on editing projects or displaying screens and objects.

# A smart solution = Stand-alone operation or PLC connectivity



The versatile HG1F touchscreen gives you the most cost-effective solution for connecting to all major PLCs on the market today.

## Supported PLC Drivers:

IDEC

Allen-Bradley Automation Direct (Koyo) GE Fanuc

Keyence

Mitsubishi

Omron

Panasonic (Aromat)

Siemens

For a complete list visit www.IDEC.com/usa/hg1f

#### 4.6" Touchscreen Part Numbers

Part Number	Bezel Color	Communication Type	
HG1F-SB22BF-W	Light Gray	RS-232	
HG1F-SB22BF-B	Black	110 202	
HG1F-SB22YF-W	Light Gray	RS-485 / RS-422	
HG1F-SB22YF-B	Black		

#### **Programming Cable**

Part Number	HG9Z-XCM1A

Cable FC2A-KC4C can also be used

#### Software

Automation Organizer	Programming Software	SW1A-W1C
----------------------	----------------------	----------

#### **HG1F** to PLC Communication Cable Selection

IDEC PLC Model	Comm. Type	Link Unit Used	Communication Cable Part Number*
Microsmart (FC5A & FC4A) RS-485	DC 222	FC4A-PC1 or FC4A-HPC1	HG9Z-XC183**
	no-232	Built-in Port (8 pin Mini-Din)	FC4A-KC1CA
	RS-485	FC4A-PC3 or FC4A-HPC3	HG9Z-1C131A
		FC4A-PC2 or FC4A-HPC2	HG9Z-1C121A
OpenNet Controller or Micro3C	RS-232	Built-in Port (8 pin Mini-Din)	HG9Z-XC183
	RS-485	Built-in Port (Screw terminal type)	HG9Z-1C131A
Micro3	RS-485	Built-in Port (8 pin Mini-Din)	HG9Z-1C121A

<sup>\*</sup>Other cables for supported PLCs available. For more information, visit www.IDEC.com/usa/hg1f \*\*Cable FC4A-KC1CA can also be used

# A smart solution = *More high-quality products available*

#### **HG1F Starter Kits**

Get everything you need to start in one package: HG1F-SB22BF-B, Automation Orgainizer software and a programming cable.

Part number: **SMARTTOUCH-1F** 



## **HG1F Solution Packages**

Whether you're new to IDEC or looking for a quick way to put together a complete system, you'll find a great deal in our solution packages. Each package includes an HG1F touchscreen, a PLC, a 24V DC slim power supply, cables and software. It's all you need in just one step!

For part numbers, visit **www.IDEC.com/usa/hg1f** 





## The IDEC SmartTouch Family

IDEC's expanded family of touchscreens and HMI devices has your needs covered: color or monochrome, text-only, high-resolution, large or small. Each one of our screens is versatile enough to integrate with your existing equipment, including other manufacturers' PLCs, and work with your budget.

For more information, visit **www.IDEC.com/oi** 



Think Automation and beyond...

#### **ACTUAL SIZE**



### www.IDEC.com

#### USA

#### **IDEC Corporation**

Tel: (408) 747-0550 opencontact@IDEC.com

#### Canada

#### IDEC Canada Ltd.

Tel: (905) 890-8561 sales@ca.IDEC.com

# Australia IDEC Australia Pty. Ltd.

Tel: +61-3-9763-3244 sales@au.IDEC.com

#### Japan IDEC Corporation

Tel: +81-6-6398-2571 products@IDEC.co.jp

# United Kingdom IDEC Electronics Ltd.

Tel: +44-1256-321000 sales@uk.IDEC.com

#### Germany

#### IDEC Elektrotechnik GmbH

Tel: +49-40-253054-10 service@IDEC.de

#### Hong Kong IDEC (H.K.) Co., Ltd.

Tel: +852-2803-8989 info@hk.IDEC.com

# China/Beijing

IDEC (Beijing) Corporation Tel: +86-10-6581-6131

#### China/Shanghai IDEC (Shanghai) Corporation

Tel: +86-21-5353-1000 IDEC@cn.IDEC.com

## China/Shenzhen

**IDEC (Shenzhen) Corporation** 

Tel: +86-755-8356-2977

#### Singapore IDEC Asia Pte. Ltd.

Tel: +65-6746-1155 info@sg.IDEC.com

## Taiwan

**IDEC Taiwan Corporation** 

Tel: +886-2-2698-3929 service@tw.IDEC.com

©2010 IDEC Corporation. All Rights Reserved. Catalog No.HG9Y-B200-1 12/10 7.5K

Specifications and other descriptions in this catalog are subject to change without notice.