Enclosures for XW, HW & TW 22mm Switches and Pilot Devices

Key features:

- Three compact sizes (mm): 76 x 76, 140 x 76 and 200 x 76 $\,$
- Available in 1, 2, 3, 4 or 5 mounting hole configurations
- Easy installation: panel, wall or frame mountable
- Polycarbonate enclosure cover and base, stainless steel screws
- UL Listed, RoHS Compliant
- IP65 and Type 4X rated (when installed with IP65 or Nema Type 4X unit)
- Class II electric shock protection (when installed with applicable unit)
- Ideal for high temperatures (-25 to +60°C) and corrosive environments

E .@

Specifications



Timers

Contactors

	Ambient temperature	-25 to +60°C (no freezing)	
Operating Conditions	Relative humidity	45 to 85%RH (no condensation)	
	Storage temperature	-40 to +80°C (no freezing)	
	Degree of pollution	3	
Degree of Protection	IP65 (when IP65 switches and pilot devices are installed) Type 4X Indoor Use Only (when Type 4X switches and pilot devices are installed)		
Electric Shock Protection	Class II (when class II switches and pilot devices are installed)		
Material	Cover and base	Polycarbonate	
IVIALEITAI	Cover mounting screws	Stainless steel	
Applicable Switches and Pilot Devices	HW, TW and XW series switches, pilot devices and accessories (see note below)		
Weight (approx.)	76mm type: 125g (FB1W-111Z) 140mm type: 184g (FB2W-211Z) 200mm type: 243g (FB3W-311Z)		



Choose switches, pilot devices and accessories that match the mounting hole centers, effective depth behind the cover, and the thickness of the cover where switches and pilot devices are installed (3 mm). Enclosures with 30 or 36mm mounting hole centers may limit the knob orientation of selector switches because the contact blocks can be mounted in one direction only on these mounting centers.

Enclosure Part Numbers

Size (mm)	Description	Part Number	Distance Between Hole Centers (mm)
76 x 76 x 59.5	Enclosure 1 hole, Yellow	FB1W-111Y	-
	Enclosure 1 hole, Beige	FB1W-111Z	-
140 x 76 x 59.5	Enclosure 2 hole, Beige	FB2W-211Z	50
	Enclosure 3 hole, Beige	FB2W-312Z	30
200 x 76 x 59.5	Enclosure 3 hole, Beige	FB3W-311Z	50
	Enclosure 4 hole, Beige	FB3W-413Z	36
	Enclosure 5 hole, Beige	FB3W-512Z	30

Terminal Blocks



Accessories

Description	Part Number			
Plug Adaptor 13.5mm	HW9Z-PG135			
Mounting Bracket	FB9Z-PK1			
Connectors and nuts are not supplied with accessories.				

Switch and Pilot Device Accessories

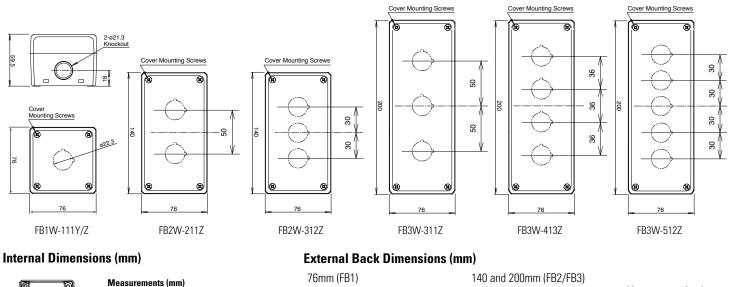
Series Description		Part Number	
	Nameplate	HWAM, HWAQ, HWAS, HWAV	
	Marking plate for nameplate	HWNP	
	Anti-rotation ring	HW9Z-RL	
HW Series	EMO switch guard	HW9Z-KG1, HW9Z-KG2, HW9Z-KG3, HW9Z-KG4	
	Switch cover	HW9Z-K1, HW9Z-K11	
	Pushbutton clear boot	OC-31, OC-32	
	Padlock cover	HW9Z-KL1	
	Nameplate	HWAV	
XW Series E-Stops	EMO switch guard	HW9Z-KG1, HW9Z-KG2, HW9Z-KG3, HW9Z-KG4	
	Anti-rotation ring	HW9Z-RL	
TW Series	Nameplate	NWA, NWAQ, NWAS-0, NWAL-0, NWAQL-0, NWAV	
	Anti-rotation ring	0GL-31	
	Metal button guard	OLW-C	
	Pushbutton clear boot	OC-31, OC-32	
	Button cover	0CW-11	
	Padlock cover	HW9Z-KL1	



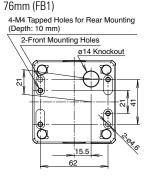
tches & Pilot Devices

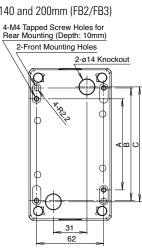
Swi

External Dimensions (mm)



Measurements (mm) Model FB1 FB2 FB3 D 45 92 150 45 Mounting Area Thickness





 Measurements (mm)

 Model
 FB2
 FB3

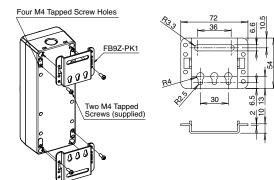
 A
 84
 144

 B
 104
 164

 C
 106
 166

Mounting

FB9Z-PK1 Frame Mounting Adapter



Mounting Hole Dimensions

		FB2	FB3	FB2/FB3
Model	FB1	50mm Mounting Centers	36/50mm Mounting Centers	30mm Mounting Centers
Shape		$ \begin{array}{c} \underline{3.2} \\ \underline{1} \\ \underline{0} \\ \underline{0} \\ \underline{0} \\ \underline{1} \\$		622.3 13

Switches & Pilot Devices

Signaling Lights

Relays & Sockets

Timers

Contactors

Terminal Blocks